Financing Renewable Energy

Sujata Gupta

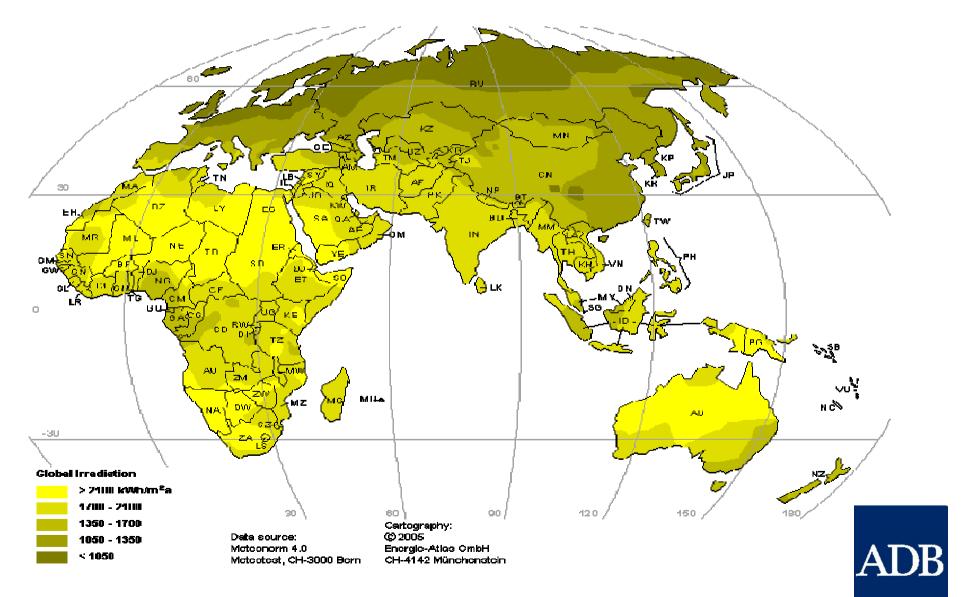
Principal Investment Specialist Private Sector Operations Department Asian Development Bank

International Atomic Energy Agency 12th Scientific Forum Vienna, 16 September 2009





Dispersed Sources RE potentials are high in many different parts of the world



Renewable energy: Physical, technical, socio-economic potentials [EJ, per year]

	Physical (theoretical)	Technical	Socio- economic?	Current use
Hydro-power	147	50	28	10
Biomass	2,900	276 to 446	?	50
Solar	3.9 mill.	1,600-50,000	?	0.2
Wind	6,000	640	231	0.2
Geothermal	140 mill.	5,000	500	2.1
Ocean energy	7,400	10	?	0.002
Total	>143 mill.	>7,500	?	62.4

Source: UNDP (2000 and 2004). World energy assessment. R. Schock (2005)



Renewable energy challenges and opportunities

Opportunities:

- Low import dependency & diversified sources – energy security
- Reduced exposure to energy price volatility & reduced pressure on international prices
- Decentralized potential for rural development
- Low emissions on a life cycle basis – local & GHG

Challenges:

- Intermittent weather-climate dependent & require storage/backup
- Space intensive
- Expensive high development costs & front-loaded costs – require loans with long maturity
- Less proven financially risky
- Small scale projects significant transaction costs, numerous PPAs
- RE projects are often disadvantaged by
 - Explicit/implicit subsidies for conventional fuels
 - no internalization of RE's positive externalities that benefit society



Market Challenges for RE Investments

- Financial sector needs to design suitable instruments that address the technological and financial barriers for small and large projects
- Need to unlock huge potential of small projects
- Financial institutions (FIs) need to build capacities
- Need to bring down the cost of new technologies



Renewable energy targets Examples in Asian developing countries

Bangladesh	5% of demand met by clean energy by 2010 and 10% by 2020	
China	10% of electric power capacity and 5% of PE by 2010; 15% of PE by 2020	
India	10% of added electric power capacity during 2003-2012; full use of cogeneration in the sugar industry; substitute 10% of oil consumption	
Indonesia	>5% biofuels; >10% other new and RE by 2010	
Malaysia	Add 350MW RE generation capacity by 2010	
Thailand	8% of PE by 2011	
Viet Nam	2% of total PE by 2010 and 3% by 2020	



Opportunities for Developing Countries

- Large capacity expansions in DC:
 - Capacity additions in China 90 GW in 2008 @ of 3 power plants per week;
 - India added 11.5 GW @ 2 power plants per month in 2007
- DCs well endowed with RE resources
- Globally coal remains the main fuel for power generation till 2030 (IEA 2008)
- Potential for investment, job creation and profits



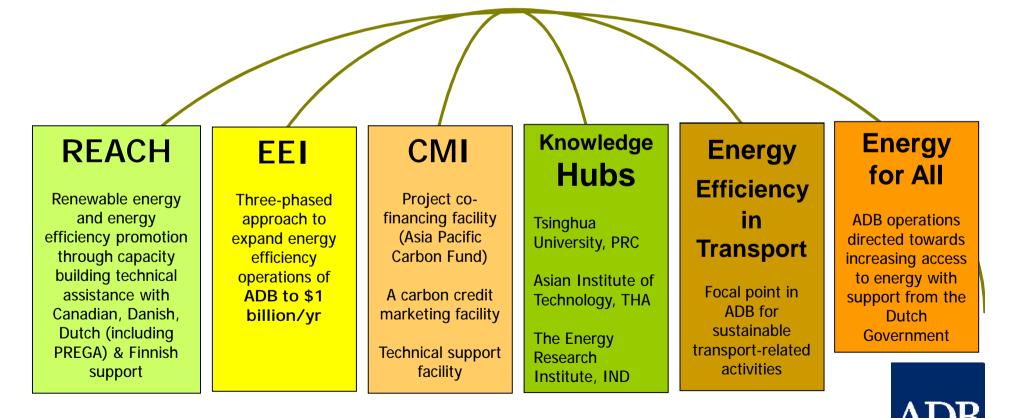
New Strategy to Exploit RE Potential

- Given the risks and uncertainties additional international capital and new instruments required
- Global strategy and policy for promoting RE
 - DCs require technical and financial support
 - The international community is strongly advocating RE to address climate change
- Economies of scale have to be exploited
 - Scale of investment has to move from kW/MW to GW
- Efforts for promoting RE need to be scaled up to capture the full technical & economic potential & create a competitive RE market

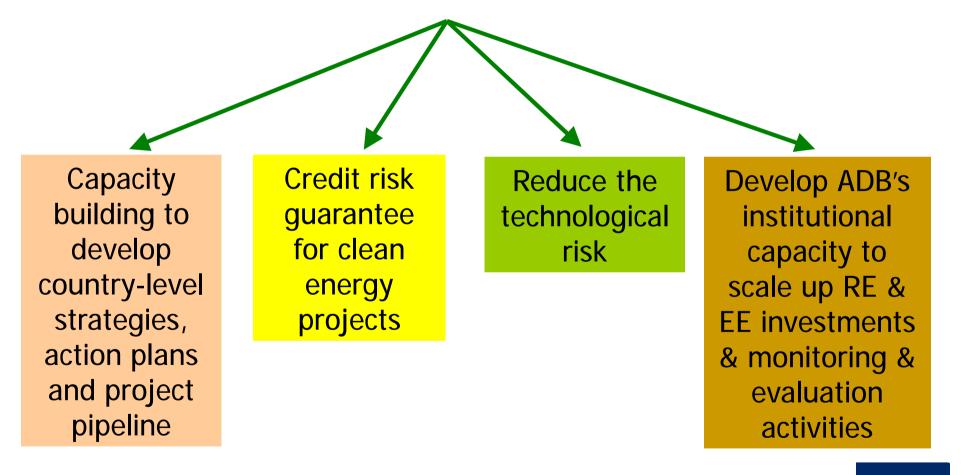


ADB's Response: Clean Energy and Environment Program

Comprehensive strategic program to assist developing countries achieve measurable change in their energy use patterns and secure a low-carbon sustainable energy future

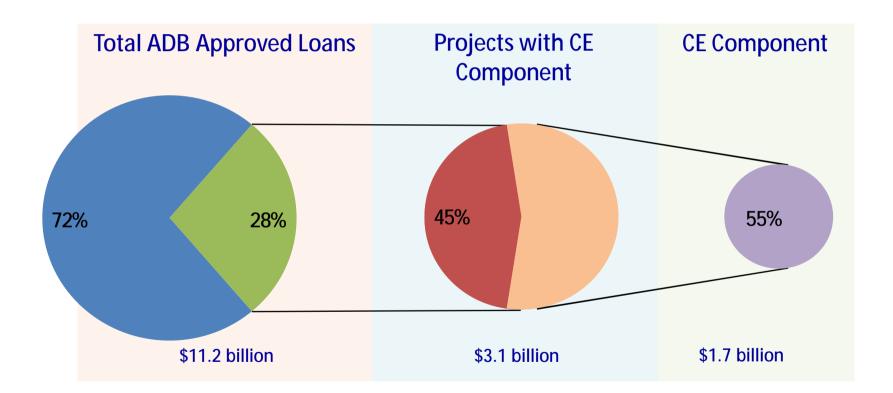


Clean Energy Financing Partnership Facility (CEFPF)



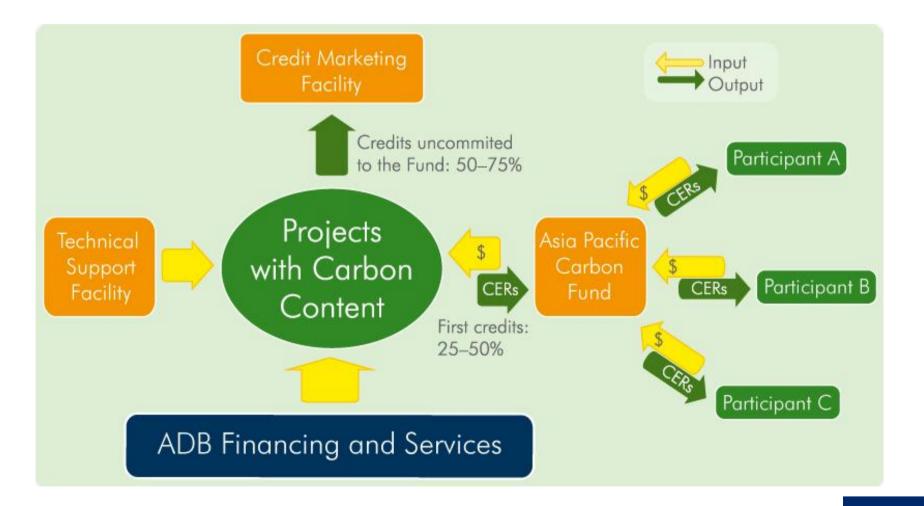


ADB's CE Investments 2008



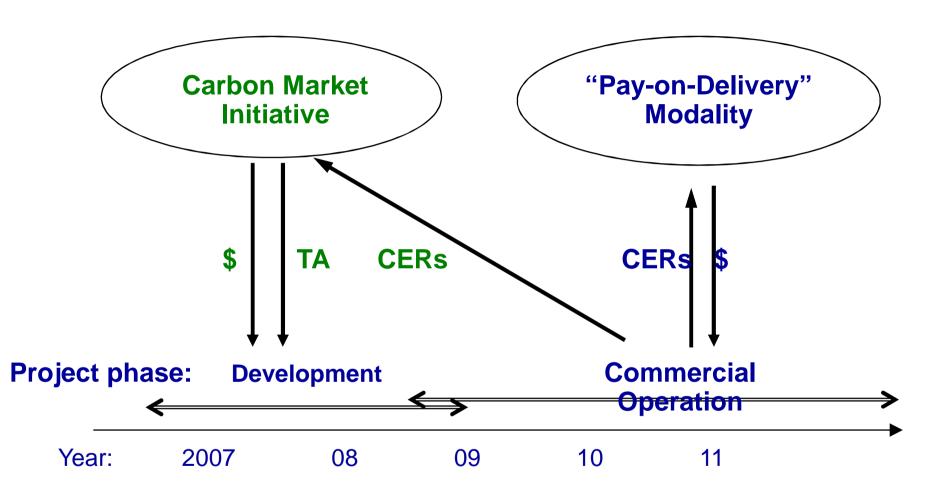


Carbon Market Initiative: 3 Components





ADB Risk Sharing Model





Issues to be Addressed Internationally

- Technology identification, accelerated commercialization of leading choices
- Establish suitable financing models that help blend private & public funds to implement RE projects
- Increase in concessional lending by FIs to support risk mitigation, technology transfer and non-investment support

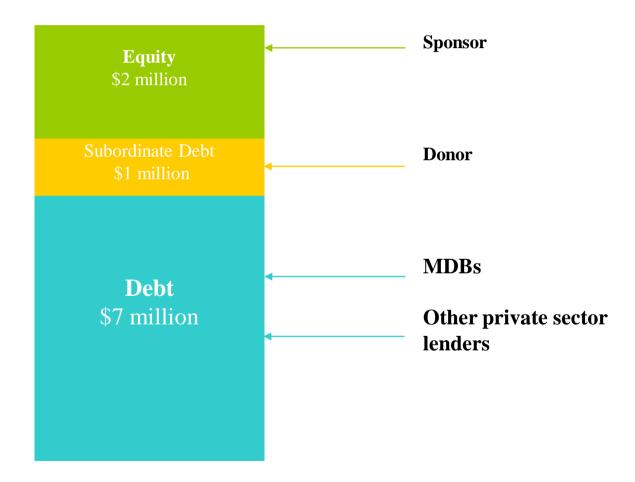


Project Finance Instruments – Engaging the Private Sector

- Equity to support implementation, testing of new technologies & to attract commercial funding
- Subordinated Debt enables/encourages a local bank
 to provide senior debt financing
- Credit lines & loans with built in incentives such as performance bonuses or interest rate step downs if certain milestones or targets established are reached
- Risk Sharing MDBs guarantee part of the repayments to local banks for its financing
 - Cover the losses from the first few defaults (if any) which occur in a portfolio of projects (first loss)
- Risk reduction, bonus or interest rate reduction are financed by donor funds

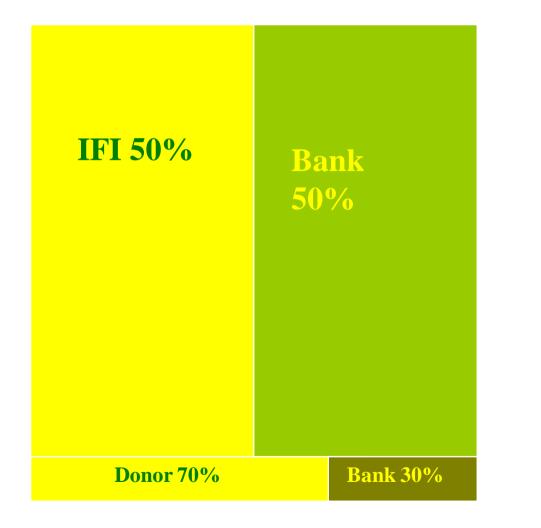


Subordinated Debt





Risk Sharing a Bank's RE Portfolio



95%



Conclusions

- Energy is a pre-requisite for poverty alleviation
- Renewable energy is a better and sustainable alternative
- Think Big and Beyond
 - Renewable energy improves access and enhances energy security, but a massive "scale-up" of interventions, investments and business is required for renewable energy to make a significant contribution or be a serious alternative to conventional energy
- ADB innovative financing mechanisms to support RE technologies – RE funds, credit lines, first-loss guarantee



Thank you!

For more information

Sujata Gupta Asian Development Bank email: <u>sgupta@adb.org</u> Web site: <u>www.adb.org</u>

